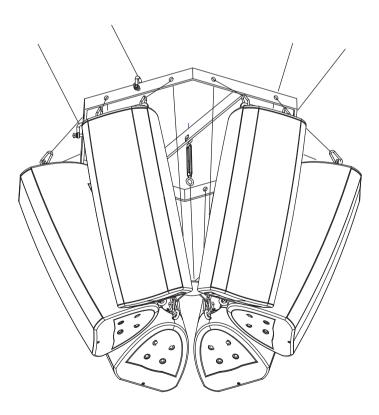


INSTALLATION GUIDE

FLYING BRACKET

HEXAGONAL CSA/CSK

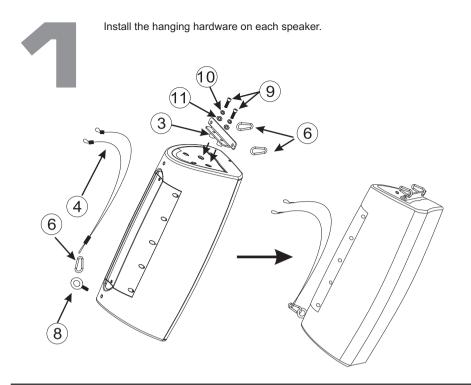


| Packing List | | | |
|--------------|----------------------------|----------|--------------|
| ltem No. | Product Name | Quantity | Illustration |
| 1 | Hexagonal annular frame | 1PCS | \bigcirc |
| 2 | Round suspending supporter | 1PCS | × |
| 3 | Horizontal connection pole | 6PCS | 0 |
| 4 | Steel wire | 6PCS | |
| 5 | Steel wire | 1PCS | ~ 0 |
| 6 | Mountaineering Button | 24PCS | |
| 7 | Basket screw | 1PCS | |
| 8 | M8 eyebolt | 6PCS | |
| 9 | M8X30 screw | 12PCS | 6) |
| 10 | Washer | 12PCS | Ċ |
| 11 | Flat ring | 12PCS | \bigcirc |
| 12 | Hexagonal key | 1PCS | |
| 13 | Spanner | 1PCS | |

IMPORTANT PRECAUTIONS

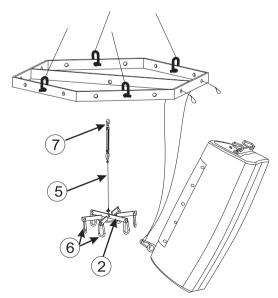
Never attempt to install the system with damaged or defective hardware. Any situation reducing the safety status must be

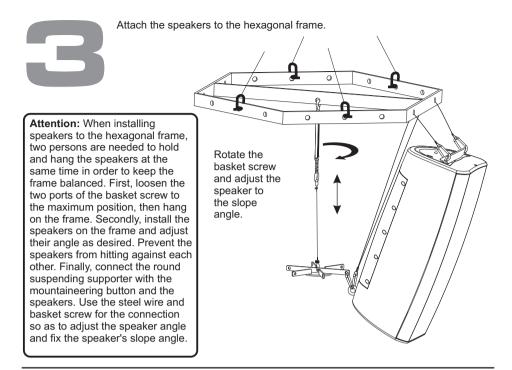
Refer to qualified personnel if you need information on the installation.

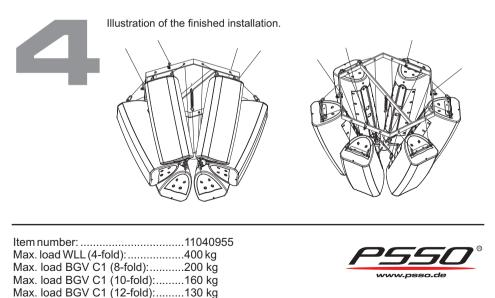




Install the hexagonal frame.







Every information is subject to change without prior notice. 2012 ©

Weight:.....11 kg